
A IS FOR...



Follow the guide to trace the letters, then complete the mazes:



Colour only the items that begin with the letter A:

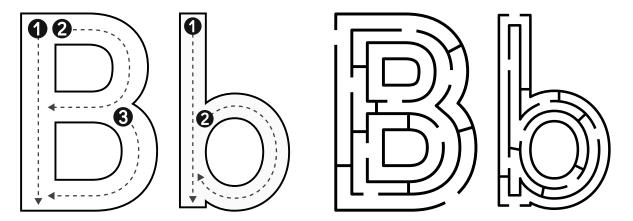







B IS FOR...


Follow the guide to trace the letters, then complete the mazes:



Practice writing	the letters on	the lines belov	v:	
Draw three thing	gs that begin v	with the letter I	3:	

Colour only the items that begin with the letter B:

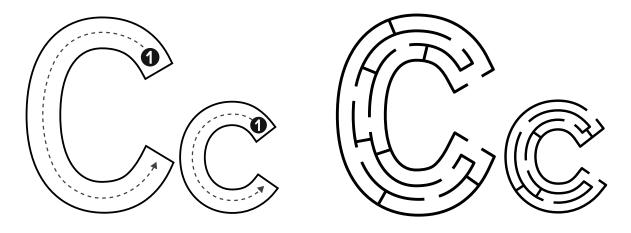







C IS FOR...

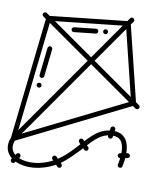
Follow the guide to trace the letters, then complete the mazes:



Practice writing the	e letters o	n the lines b	elow:		
				_	
Draw three things t	hat begin	with the let	ter C:		
l .	I	1		1 1	

Colour only the items that begin with the letter C:

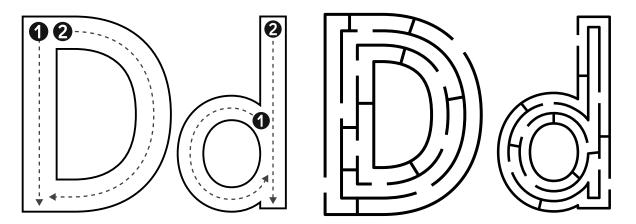







D IS FOR...

Follow the guide to trace the letters, then complete the mazes:



Practice writing the	letters on t	he lines below:		
D thus a thin as th		:41- 41 1 - 44 - 11 D		
Draw three things th	iat begin w	ITN THE LETTER D	:	

Colour only the items that begin with the letter D:

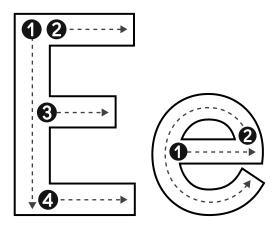


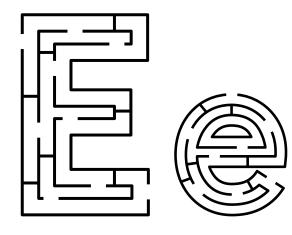




E IS FOR...


Follow the guide to trace the letters, then complete the mazes:





Practice writing the	e letters on t	he lines below	:	
Draw three things t	hat begin w	rith the letter E	:	

Colour only the items that begin with the letter E:

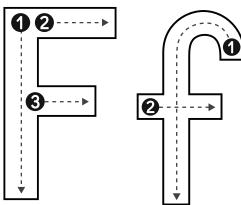


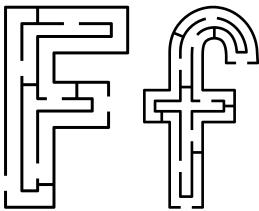




F IS FOR...


Follow the guide to trace the letters, then complete the mazes:



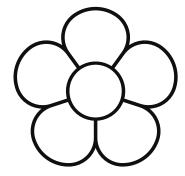


		L J
Practice writing the letters o	on the lines below:	
Draw three things that begin	n with the letter F:	

Colour only the items that begin with the letter F:

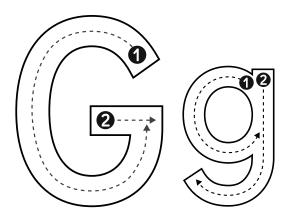


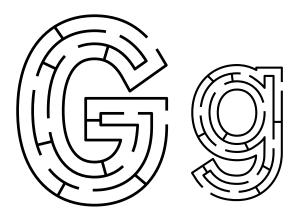




G IS FOR...


Follow the guide to trace the letters, then complete the mazes:







Practice writing the	e letters o	n the lines belo	ow:	
Draw three things	hat begin	with the lette	r G:	

Colour only the items that begin with the letter G:








H IS FOR...

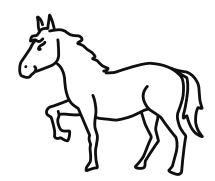
Follow the guide to trace the letters, then complete the mazes:



Colour only the items that begin with the letter H:



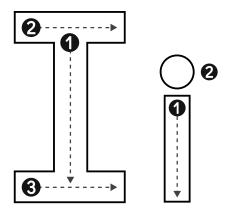


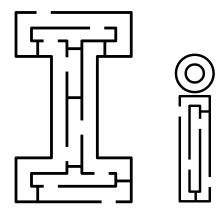


I IS FOR...



Follow the guide to trace the letters, then complete the mazes:

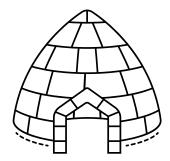




Practice writing	the letters or	n the lines be	elow:		
				·	
					·
Draw three thing	js that begin	with the lett	ter I:		

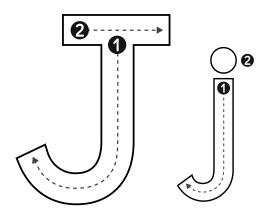
Colour only the items that begin with the letter I:








Follow the guide to trace the letters, then complete the mazes:






Practice writing the letters	on the lines below:	
Draw three things that begi	n with the letter J:	

Colour only the items that begin with the letter J:



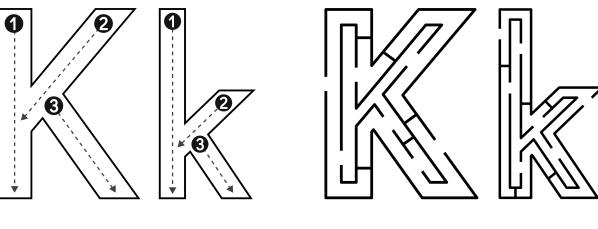




K IS FOR...




Follow the guide to trace the letters, then complete the mazes:

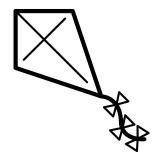


Practice writing the lette	ers on	the lines below:	
Draw three things that b	 egin v	with the letter K:	

Colour only the items that begin with the letter K:

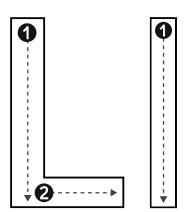


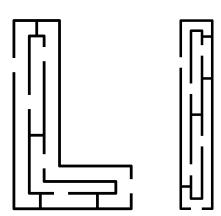




L IS FOR...

Follow the guide to trace the letters, then complete the mazes:






Practice writing the letters o	n the lines below:	
Draw three things that begin	with the letter L:	

Colour only the items that begin with the letter L:









M IS FOR...

Follow the guide to trace the letters, then complete the mazes:



Colour only the items that begin with the letter M:



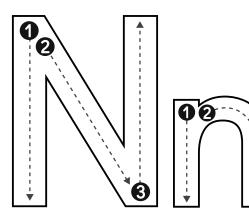


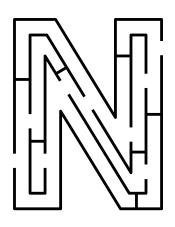


N IS FOR...



Follow the guide to trace the letters, then complete the mazes:










Practice writing the letters of	on the lines below:	

Draw three things that begin with the letter N:








Colour only the items that begin with the letter N:









R IS FOR...

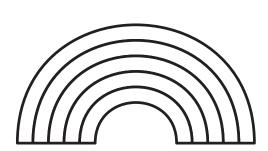


Follow the guide to trace the letters, then complete the mazes:





Colour only the items that begin with the letter R:



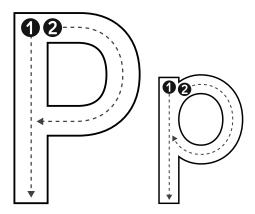


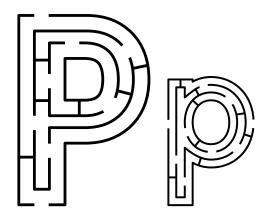


P IS FOR...



Follow the guide to trace the letters, then complete the mazes:





Practice writing the	letters on t	the lines belov	v:	
	- -			
Draw three things t	hat begin w	vith the letter l	D:	

Colour only the items that begin with the letter P:



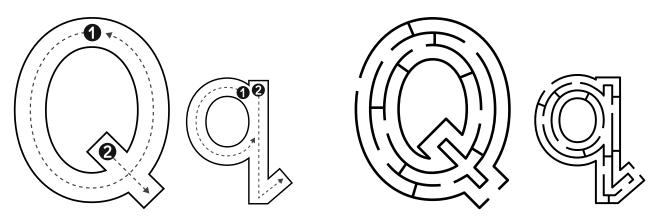




Q IS FOR...

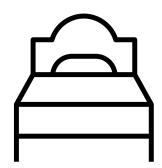



Follow the guide to trace the letters, then complete the mazes:



Practice writing the letters o	n the lines below:			
Draw three things that begin with the letter Q:				

Colour only the items that begin with the letter Q:









R IS FOR...

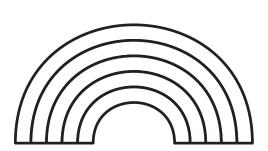


Follow the guide to trace the letters, then complete the mazes:





Colour only the items that begin with the letter R:










S IS FOR...


Follow the guide to trace the letters, then complete the mazes:



Colour only the items that begin with the letter S:



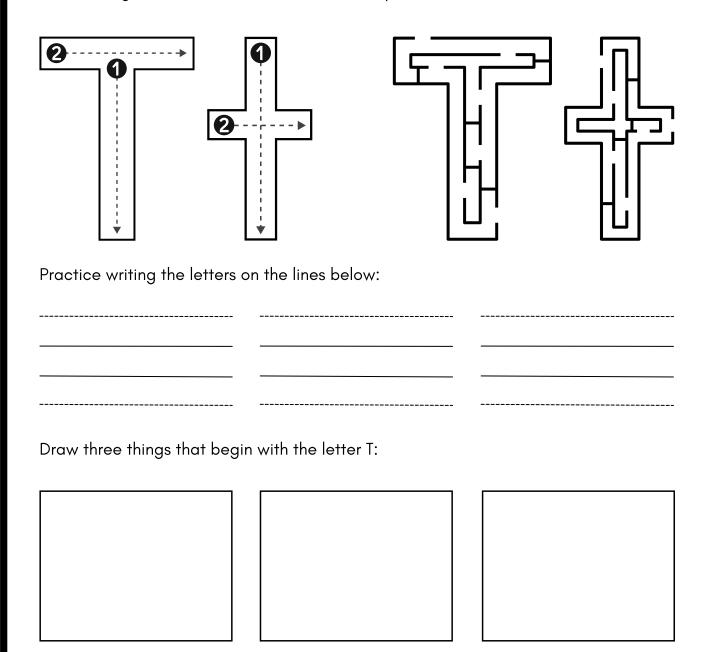




T IS FOR...





Follow the guide to trace the letters, then complete the mazes:



Colour only the items that begin with the letter T:

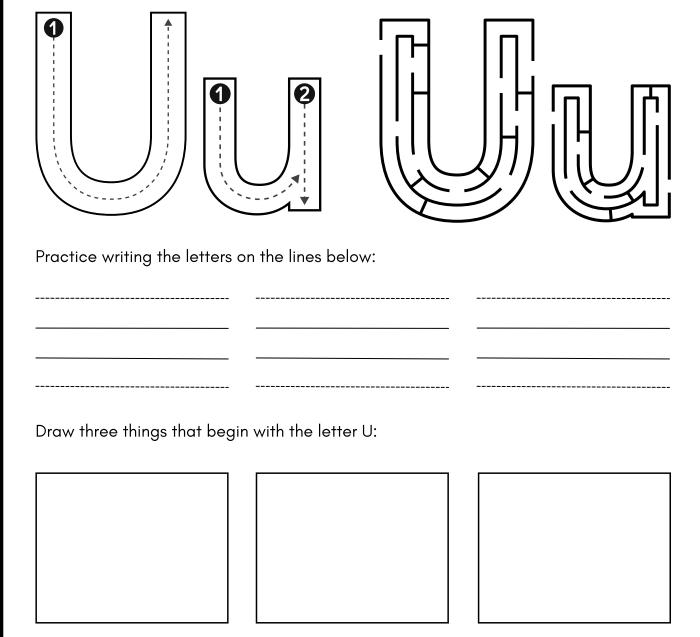






U IS FOR...

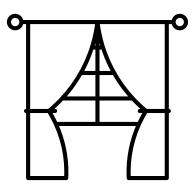
Follow the guide to trace the letters, then complete the mazes:



Colour only the items that begin with the letter U:









V IS FOR...

Follow the guide to trace the letters, then complete the mazes:



Colour only the items that begin with the letter V:









W IS FOR...



Follow the guide to trace the letters, then complete the mazes:



Colour only the items that begin with the letter W:

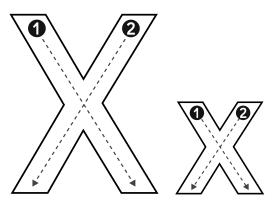


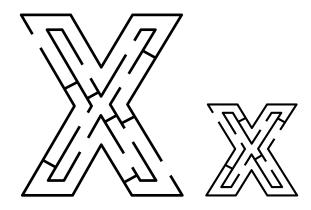




X IS FOR...


Follow the guide to trace the letters, then complete the mazes:





Practice writing the letters o	n the lines below:	
Draw three things that begin	n with the letter X:	

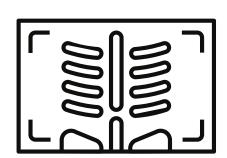


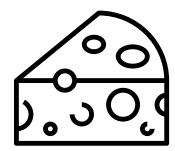




Colour only the items that begin with the letter X:






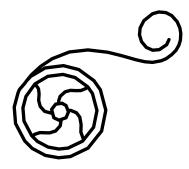


Y IS FOR...


Follow the guide to trace the letters, then complete the mazes:



Colour only the items that begin with the letter Y:

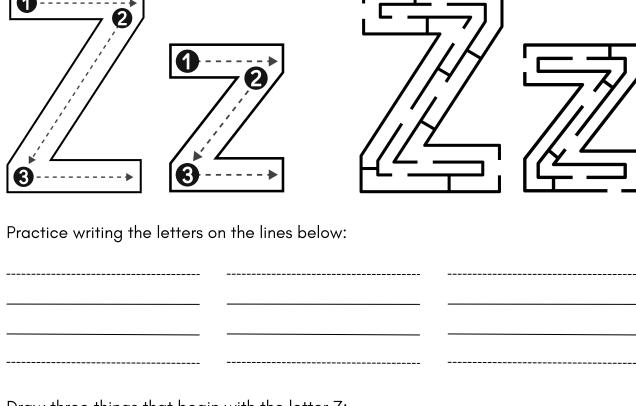




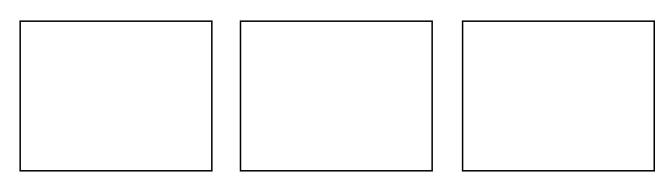


Z IS FOR...

Follow the guide to trace the letters, then complete the mazes:



Draw three things that begin with the letter Z :



Colour only the items that begin with the letter Z:

